Packet Analysis for Network Security



Agenda

- Why Network Security?
- Attack Frameworks
- Detection analysis techniques
- List of Free Open Source Software (F.O.S.S)
- Overview of Security Onion
- Demo Time

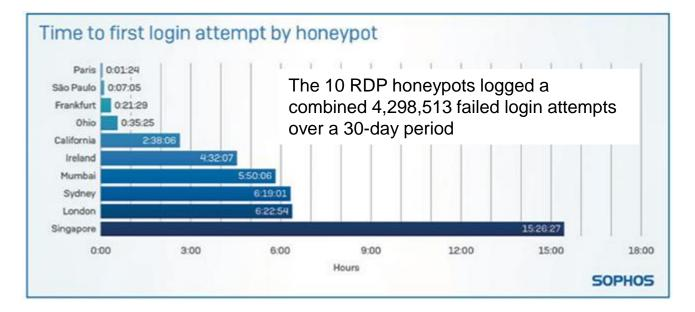
APNIC

Amount of attacks – SSH attack

- APNIC 46 Network security workshop, deployed 7 honeypots to a cloud service
- 21,077 attacks in 24 hours
- Top 5 sensors
 - training06 (8,431 attacks)
 - training01 (5,268 attacks)
 - training04 (2,208 attacks)
 - training07 (2,025 attacks)
 - training03 (1,850 attacks)



Time of attack – RDP attack



https://www.sophos.com/en-us/medialibrary/PDFs/technical-papers/sophos-rdp-exposed-the-threats-thats-already-at-your-doorwp.pdf last accessed 24/07/2019





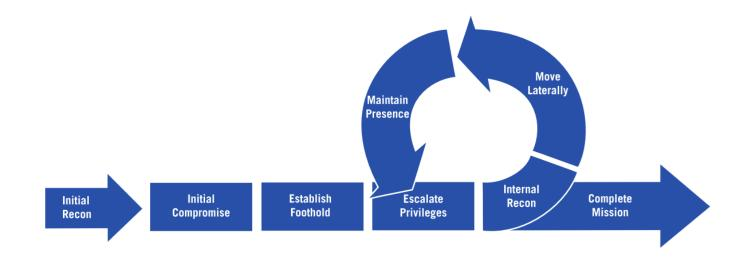
Legislative requirements

- Government intervention and regulation
 - Europe, GDPR (General Data Protection Regulation)
 - Australia, Notifiable Data Breaches (NDB) scheme
 - United States, various State data breach notification Statutes
 - India, Personal Data Protection Bill (Early 2020)
 - China, Cybersecurity Law & draft Data Security Administrative Measures
- Data protection laws of the world
 - <u>https://www.dlapiperdataprotection.com</u>





Attack Life Cycle



http://www.iacpcybercenter.org/resource-center/what-is-cyber-crime/cyber-attack-lifecycle/





Mitigate Cyber Security incidents

Relative security effectiveness rating	Mitigation strategy	Potential user resistance	Upfront cost (staff, equipment, technical complexity)	Ongoing maintenance cost (mainly staff)
	Mitigation strategies to detect cyber security incid	ents and re	spond	
Excellent	Continuous incident detection and response with automated immediate analysis of centralised time-synchronised logs of permitted and denied: computer events, authentication, file access and network activity.	Low	Very high	Very high
Very good	Host-based intrusion detection/prevention system to identify anomalous behaviour during program execution e.g. process injection, keystroke logging, driver loading and persistence.	Low	Medium	Medium
Very good	Endpoint detection and response software on all computers to centrally log system behaviour and facilitate incident response. Microsoft's free SysMon tool is an entry- level option.	Low	Medium	Medium
Very good	Hunt to discover incidents based on knowledge of adversary tradecraft. Leverage threat intelligence consisting of analysed threat data with context enabling mitigating action, not just indicators of compromise.	Low	Very high	Very high
Limited	Network-based intrusion detection/prevention system using signatures and heuristics to identify anomalous traffic both internally and crossing network perimeter boundaries.	Low	High	Medium
Limited	Capture network traffic to and from corporate computers storing important data or considered as critical assets, and network traffic traversing the network perimeter, to perform incident detection and analysis.	Low	High	Medium



https://www.cyber.gov.au/sites/default/files/2019-03/Mitigation_Strategies_2017.pdf



NIST Cybersecurity Framework

Function Unique Identifier	Function	Category Unique Identifier	Category				
ID	Identify	ID.AM	Asset Management				
		ID.BE	Business Environment				
		ID.GV	Governance				
		ID.RA	Risk Assessment				
		ID.RM	Risk Management Strategy				
		ID.SC	Supply Chain Risk Management				
PR	Protect	PR.AC	Identity Management and Access Control				
		PR.AT	Awareness and Training				
		PR.DS	Data Security				
		PR.IP	Information Protection Processes and Procedure				
		PR.MA	Maintenance				
		PR.PT	Protective Technology				
DE	DE Detect D		Anomalies and Events				
		DE.CM	Security Continuous Monitoring				
		DE.DP	Detection Processes				
RS	Respond	RS.RP	Response Planning				
		RS.CO	Communications				
		RS.AN	Analysis				
		RS.MI	Mitigation				
		RS.IM	Improvements				
RC	Recover	RC.RP	Recovery Planning				
		RC.IM	Improvements				
		RC.CO	Communications				

https://nvlpubs.nist.gov/nistpubs/CSWP/NIST.CSWP.04162018.pdf





NIST Cybersecurity Framework

- Anomalies and Events (AE) in the Detect (DE) functional area, there are five subcategories:
 - DE.AE-1: A baseline of network operations and expected data flows for users and systems is established and managed
 - DE.AE-2: Detected events are analyzed to understand attack targets and methods
 - DE.AE-3: Event data are aggregated and correlated from multiple sources and sensors
 - **DE.AE-4:** Impact of events is determined
 - **DE.AE-5:** Incident alert thresholds are established



NIST Cybersecurity Framework

- **DE.AE-2:** Detected events are analyzed to understand attack targets and methods
 - **CIS CSC** 3, 6, 13, 15
 - COBIT 5 DSS05.07
 - **ISA** 62443-2-1:2009 4.3.4.5.6, 4.3.4.5.7, 4.3.4.5.8
 - ISA 62443-3-3:2013 SR 2.8, SR 2.9, SR 2.10, SR 2.11, SR 2.12, SR 3.9, SR 6.1, SR 6.2
 - ISO/IEC 27001:2013 A.12.4.1, A.16.1.1, A.16.1.4
 - NIST SP 800-53 Rev. 4 AU-6, CA-7, IR-4, SI-4
 - AU-6 Audit Review, Analysis, and Reporting;
 - CA-7 Continious Monitoring;
 - IR-4 Incident Hadling;
 - SI-4 Information System monitoring eg IDS, Automated tools, Alerts.

https://nvlpubs.nist.gov/nistpubs/CSWP/NIST.CSWP.04162018.pdf

ATT&CK Matrix for Enterprise

ATT&CK Matrix for Enterprise										
Initial Access	Execution	Persistence	Privilege Escalation	Defense Evasion	Credential Access	Discovery	Lateral Movement	Collection	Exfiltration	Command and Control
Drive-by Compromise	AppleScript	.bash_profile and .bashrc	Access Token Manipulation	Access Token Manipulation	Account Manipulation	Account Discovery	AppleScript	Audio Capture	Automated Exfiltration	Commonly Used Port
Exploit Public- Facing Application	CMSTP	Accessibility Features	Accessibility Features	BITS Jobs	Bash History	Application Window Discovery	Application Deployment Software	Automated Collection	Data Compressed	Communication Through Removable Media
Hardware Additions	Command-Line Interface	Account Manipulation	AppCert DLLs	Binary Padding	Brute Force	Browser Bookmark Discovery	Distributed Component Object Model	Clipboard Data	Data Encrypted	Connection Proxy
Replication Through Removable Media	Compiled HTML File	AppCert DLLs	AppInit DLLs	Bypass User Account Control	Credential Dumping	File and Directory Discovery	Exploitation of Remote Services	Data Staged	Data Transfer Size Limits	Custom Command and Control Protocol
Spearphishing Attachment	Control Panel Items	AppInit DLLs	Application Shimming	CMSTP	Credentials in Files	Network Service Scanning	Logon Scripts	Data from Information Repositories	Exfiltration Over Alternative Protocol	Custom Cryptographic Protocol
Spearphishing Link	Dynamic Data Exchange	Application Shimming	Bypass User Account Control	Clear Command History	Credentials in Registry	Network Share Discovery	Pass the Hash	Data from Local System	Exfiltration Over Command and Control Channel	Data Encoding
Spearphishing via Service	Execution through API	Authentication Package	DLL Search Order Hijacking	Code Signing	Exploitation for Credential Access	Network Sniffing	Pass the Ticket	Data from Network Shared Drive	Exfiltration Over Other Network Medium	Data Obfuscation
Supply Chain Compromise	Execution through Module Load	BITS Jobs	Dylib Hijacking	Compiled HTML File	Forced Authentication	Password Policy Discovery	Remote Desktop Protocol	Data from Removable Media	Exfiltration Over Physical Medium	Domain Fronting
Trusted Relationship	Exploitation for Client Execution	Bootkit	Exploitation for Privilege Escalation	Component Firmware	Hooking	Peripheral Device Discovery	Remote File Copy	Email Collection	Scheduled Transfer	Fallback Channels
Valid Accounts	Graphical User Interface	Browser Extensions	Extra Window Memory Injection	Component Object Model Hijacking	Input Capture	Permission Groups Discovery	Remote Services	Input Capture		Multi-Stage Channels

ATTOOK Matrix for Enterprise

https://attack.mitre.org - accessed 12th Nov 2018





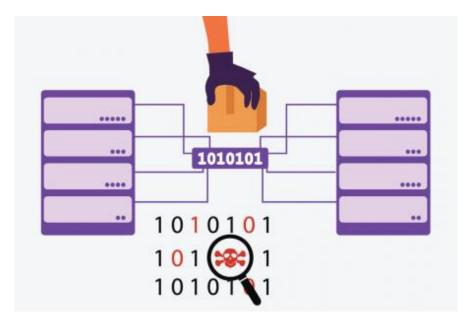
ATT&CK Matrix for Enterprise

Initial Access	Execution	Persistence	Privilege Escalation	Defense Evasion	Credential Access	Discovery
Drive-by Compromise	AppleScript	.bash_profile and .bashrc	Access Token Manipulation	Access Token Manipulation	Account Manipulation	Account Discovery
Exploit Public- Facing Application	CMSTP	Accessibility Features	Accessibility Features	BITS Jobs	Bash History	Application Window Discovery
Hardware Additions	Command-Line Interface	Account Manipulation	AppCert DLLs	Binary Padding	Brute Force	Browser Bookmark Discovery
Replication Through Removable Media	Compiled HTML File	AppCert DLLs	AppInit DLLs	Bypass User Account Control	Credential Dumping	File and Directory Discovery
Spearphishing Attachment	Control Panel Items	AppInit DLLs	Application Shimming	CMSTP	Credentials in Files	Network Service Scanning
Spearphishing Link	Dynamic Data Exchange	Application Shimming	Bypass User Account Control	Clear Command History	Credentials in Registry	Network Share Discovery
Spearphishing via Service	Execution through API	Authentication Package	DLL Search Order Hijacking	Code Signing	Exploitation for Credential Access	Network Sniffing
Supply Chain Compromise	Execution through Module Load	BITS Jobs	Dylib Hijacking	Compiled HTML File	Forced Authentication	Password Policy Discovery
Trusted Relationship	Exploitation for Client Execution	Bootkit	Exploitation for Privilege Escalation	Component Firmware	Hooking	Peripheral Device Discovery
Valid Accounts	Graphical User Interface	Browser Extensions	Extra Window Memory Injection	Component Object Model Hijacking	Input Capture	Permission Groups Discovery





Packet analysis







Signature analysis

- Distinctive marks of known bad traffic used to generate alerts.
 - virus detection,
 - malicious website or
 - malware files.
- Distinctive marks include:
 - IP addresses
 - Hostnames
 - Offsets for example, memory related exploit
 - Debug information
 - "Ego" strings (strings left in the code)
 - Header information



Signature analysis

• An example could be detecting a nmap scan of a network by looking at the User-Agent string.

alert tcp \$EXTERNAL_NET any -> any any (msg:"Nmap User-Agent Observed"; flow:to_server,established; content:"User-Agent|3a|"; http_header; content:"|20|Nmap"; sid:1000001; rev:3;)






Session analysis

- Utilises the session metadata to determine what is happening during a session.
 - which devices causing the traffic
 - the type of traffic or
 - what data is being transferred.
- Looks at the behaviour of the sessions and looks for behaviour that is not normal.



Session analysis

 An example is once a network has been compromised, Domain Name Services (DNS) may be used to exfiltrate data.



https://unit42.paloaltonetworks.com/dns-tunneling-how-dns-can-be-abused-by-malicious-actors/



Which technique?

- Signature analysis
 - can be used to create the alert; then
- Session analysis
 - can help investigate the alert further.



FOSS Tools

- Open source network monitoring and log management tools:
 - Elasticsearch
 - Logstash
 - Kibana
 - Snort
 - Suricata
 - Zeek (formerly Bro)
 - <u>Sguil</u>

APNIC

- Squert
- <u>Tcpdump</u>

* FOSS - Free Open Source Software



Log Management

- Logstash
 - used to gather data from multiple sources and transform it for storage.
- Elasticsearch
 - distributed, RESTful search and analytics engine.
- Kibana
 - Visualisation tool for Elasticsearch and other data sets

https://www.elastic.co/products/





Intrusion Detection tools

- Snort
 - Intrusion detection system (IDS).
- Suricata
 - Intrusion detection system (IDS).



Network Monitoring

- Zeek (formerly Bro)
 - Network traffic analysis tool
- Sguil
 - collection of free software components for Network Security Monitoring (NSM) and event driven analysis of IDS alerts
- Squert
 - web application that is used to query and view event data stored in a Sguil database.





Packet capture

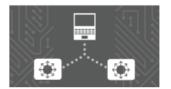
- TCPdump
 - command line utility used to capture and analyse packets on network interfaces.
- Wireshark
 - utility used to capture and analyse packets on network interfaces.
- Cloudshark
 - web-based utility used to analyse packet captures.





Lab Exercise

https://academy.apnic.net/en/virtual-labs/



Signature and Sessions Analysis Lab

English 2h 00m

Learn step-by-step how to use open source tools for network security monitoring using the Security Onion open source Linux distribution.





TCPdump command example

cd /opt/samples

```
# tcpdump -nn -r fake av.pcap | wc -l
```

- # tcpdump -nn -r fake_av.pcap | head
- # tcpdump -nn -r fake av.pcap | cut -f 3 -d " " | head
- # tcpdump -nn -r fake av.pcap 'tcp or udp' | cut -f 3 -d " " | cut -f 1-4 -d "." | head

Display top 10 destinations

```
# tcpdump -nn -r fake av.pcap 'tcp or udp' | cut -f 5 -d " " | cut -f 1-4 -d "." | sort |
uniq -c | sort -nr | head
```

- -nn = don't use DNS to resolve IPs and display port no
- -r = replay pcap file
- -f = field to select
- -d = delimiter to use



TCPdump command example

tcpdump -nn -r fake_av.pcap 'port 53' | head -5

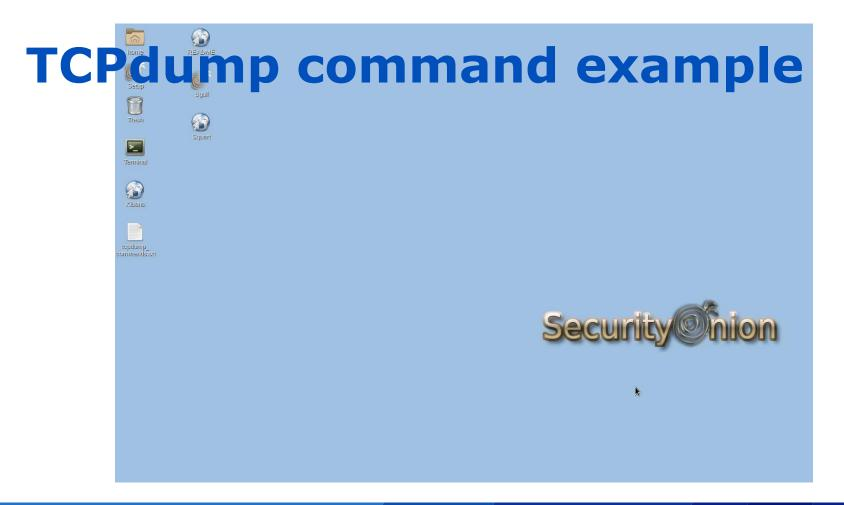
- # tcpdump -nn -r fake_av.pcap 'port 53' | grep -Ev '(com|net|org|gov|mil|arpa)' | cut -f 9 -d " " | head
- # tcpdump -nn -r fake_av.pcap 'port 53' | grep -Ev '(com|net|org|gov|mil|arpa)' | cut -f 8 -d " " | grep -E '[a-z]'

If a suspicious domain name is found, use https://www.virustotal.com/gui/home/url

To check if malicious











TCPdump command example

cd /opt/samples/mta

for capfile in \$(ls *.pcap); do tcpdump -nn -r \$capfile 'port 53' | grep -Ev
'(com|net|org|gov|mil|arpa)' | cut -f 8 -d " " | grep -E '[a-z]'; done;

Check for plain text passwords in pcap files

for capfile in \$(ls *.pcap); do tcpdump -nn -r \$capfile port http or port ftp or port smtp or port imap or port pop3 or port telnet -lA | egrep -i -B5 'pass=|pwd=|log=|login=|user=|username=|pw=|passw=|passwd= |password=|pass:|user:|username:|password:|login:|pass |user '; done;

- -I = force line buffered mode
- -A = include ascii strings from the capture





Security Onion

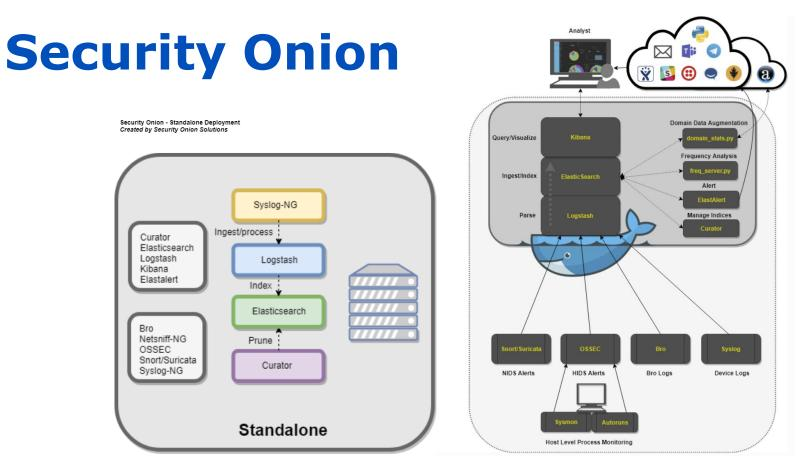
- Linux-based open source network monitoring and log management toolkit.
- Can be installed as a Virtual Machine (VM) or on a physical machine.
- Best practice is to use two network interfaces:
 - 1. Management Network
 - 2. Monitored Network



https://securityonion.net








https://securityonion.readthedocs.io/en/latest/architecture.html





Lab Exercise

https://academy.apnic.net/en/virtual-labs/



Signature and Sessions Analysis Lab

English 2h 00m

Learn step-by-step how to use open source tools for network security monitoring using the Security Onion open source Linux distribution.





Any questions?





